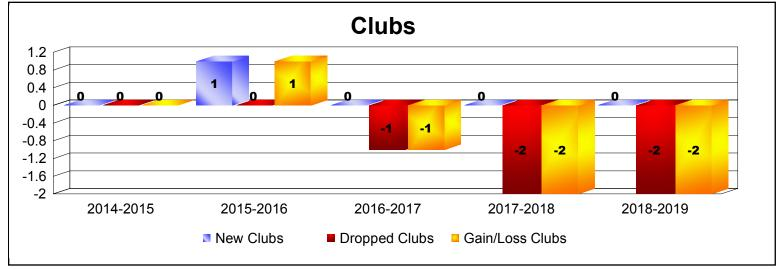
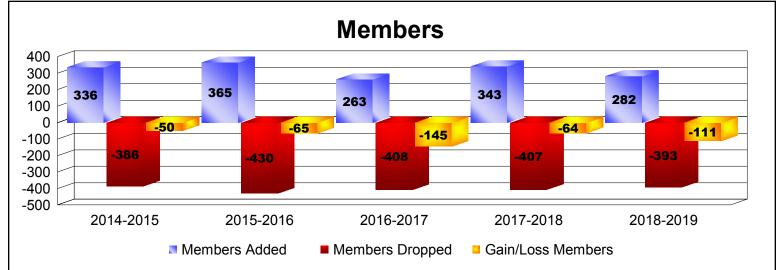
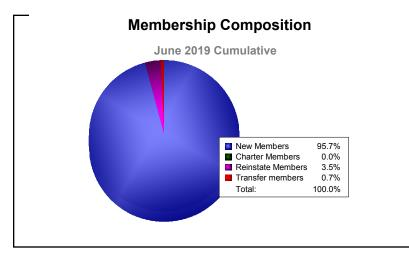
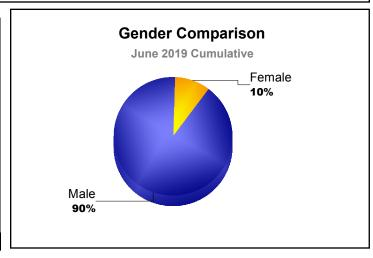
District 355 B3 As of June 2019 Cumulative

Year	New Clubs	Dropped Clubs	Gain/ Loss Clubs	New Members	Charter Members	Reinstate Members	Transfer Members	Total Member Added	Total Members Dropped	Gain/ Loss Members
2014-2015	0	0	0	318	1	14	3	336	-386	-50
2015-2016	1	0	1	332	25	8	0	365	-430	-65
2016-2017	0	-1	-1	255	1	7	0	263	-408	-145
2017-2018	0	-2	-2	324	1	15	3	343	-407	-64
2018-2019	0	-2	-2	270	0	10	2	282	-393	-111
Average	0	-1	-1	300	6	11	2	318	-405	-87









MBR0065 Page 1 of 1 10/3/2019 3:09:17PM